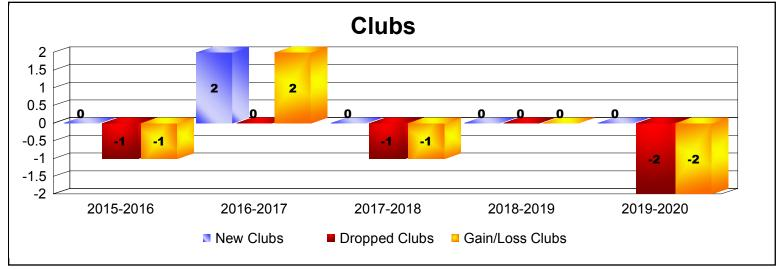
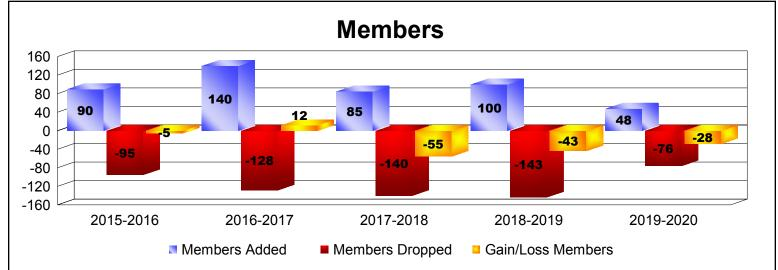
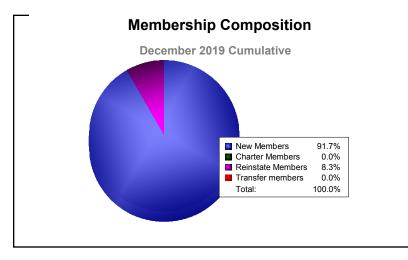
District O 3

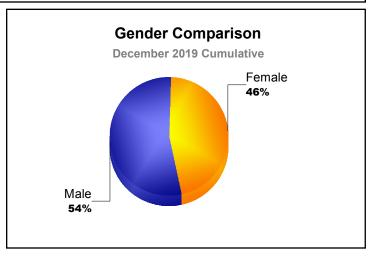
As of December 2019 Cumulative

Year	New Clubs	Dropped Clubs	Gain/ Loss Clubs	New Members	Charter Members	Reinstate Members	Transfer Members	Total Member Added	Total Members Dropped	Gain/ Loss Members
2015-2016	0	-1	-1	82	0	4	4	90	-95	-5
2016-2017	2	0	2	96	43	0	1	140	-128	12
2017-2018	0	-1	-1	80	0	2	3	85	-140	-55
2018-2019	0	0	0	94	0	0	6	100	-143	-43
2019-2020	0	-2	-2	44	0	4	0	48	-76	-28
Average	0	-1	0	79	9	2	3	93	-116	-24









MBR0065 Page 1 of 1 1/6/2020 4:35:55AM